

Contents lists available at Science-Gate

International Journal of Advanced and Applied Sciences

Journal homepage: http://www.science-gate.com/IJAAS.html



The interstate development of human capital accounting: Assessment and modeling of the economic effect



Maryna Chyzhevska ¹, Svitlana Sytniakivska ², Marija Demydova ³, Svitlana Bebko ⁴, Polina Puzyrova ⁴, *, Vita Dovbush ⁵, Nataliia Klymenchukova ⁶

- ¹Department of Economic Theory and Economic Cybernetics, National University Yuri Kondratyuk Poltava Polytechnic, Poltava, Ukraine
- ²Department of Social Technologies, Zhytomyr Ivan Franko State University, Zhytomyr, Ukraine
- ³Department of Management and Law, Dnipro State Agrarian and Economic University, Dnipro, Ukraine
- ⁴Department of Economics and Services, Kyiv National University of Technologies and Design, Kyiv, Ukraine
- ⁵Department of Entrepreneurship and Business, Kyiv National University of Technologies and Design, Kyiv, Ukraine
- Department of Marketing, Economics, Management and Administration, National Academy of Management, Kyiv, Ukraine

ARTICLE INFO

Article history: Received 18 August 2021 Received in revised form 7 February 2022 Accepted 7 February 2022

Keywords:
Human capital accounting
Management decisions
Personnel policy
Competitiveness
Innovative economy
Interstate comparison
State support

ABSTRACT

The aim of the article is to develop a methodology for determining the effectiveness and accounting of human capital in the context of interstate comparison. The article notes the importance of systematic accounting for the interstate development of human capital. It is emphasized that there is no relevant methodology in the scientific world for determining the effectiveness and human capital accounting in the context of interstate comparison. Taking into account the above, the authors proposed a method of human capital accounting using the information resource of the UN statistical database. In the article, for the first time in the scientific world, the comparative interstate human capital accounting with the use of the modified first principal component analysis is carried out. The method proposed by the authors involves the use of a variety of socio-economic and demographic indicators of 29 countries of the world and the modeling of a single integral indicator of human capital accounting. The integral indicator made it possible to take into account and compare the level of human capital development in different countries in the dynamics. The proposed method will allow interested stakeholders to systematically record, evaluate and compare the state of human resource development with other countries of the world.

© 2022 The Authors. Published by IASE. This is an open access article under the CC BY-NC-ND license (http://creativecommons.org/licenses/by-nc-nd/4.0/).

1. Introduction

Human capital is an important strategic resource for the development of a progressive economy based on knowledge and innovation. Unique human abilities, intelligence, experience, professional skills, creativity of thinking arise as important factors of global transformational changes and civilizational progress. Under the current conditions of market economy development, the leading countries of the world continue to adjust and improve the paradigm of human capital accounting. Countries that have information on the real state of human resource

development have competitive advantages in the formation of long-term staffing policies for the knowledge-based economy. At the same time, extensive methodological approaches to the human capital accounting in scientific sources, migration, changes in the labor market conditions give grounds to realize the multidimensionality and complexity of this issue. The modern development of information technology makes it possible to use a wide range of tools for human capital accounting. At the same time, there is a need to improve the modeling of interstate human capital accounting, which will make it possible to quickly make management decisions, to form a state personnel policy in the context of competition and variability of the environment. An important issue is to determine the set of socio-economic, demographic indicators of the human capital accounting and modeling of an integral indicator that will make it possible to compare the level of human capital development in different countries in the dynamics. In addition,

Email Address: g494409@gmail.com (P. Puzyrova)

https://doi.org/10.21833/ijaas.2022.04.005

© Corresponding author's ORCID profile: https://orcid.org/0000-0003-0839-8730

2313-626X/© 2022 The Authors. Published by IASE. This is an open access article under the CC BY-NC-ND license (http://creativecommons.org/licenses/by-nc-nd/4.0/)

 $^{^{}st}$ Corresponding Author.

there is a need to identify factors affecting the state of human resource development. The solution of these issues actualizes the need to improve the accounting, assessment and modeling of the economic effect of interstate development of human capital.

2. Literature review

Taylor and Martin (2001), Erdogan (2002), Abeysekera and Guthrie (2005), Bozbura et al. (2007), Fleisher et al. (2010), Guthrie et al. (2012), Artuc et al. (2015), and other scientists have thoroughly investigated the problem of assessing, accounting and determining the economic effect of human capital development. The effectiveness of human capital in order to increase socio-economic well-being, accumulation of the country's income is considered in the works of Asteriou and Agiomirgianakis (2001), Coulthard et al. (2011), Teixeira and Queirós (2016), Hanushek and Woessmann (2020), and Alvarado et al. (2021). A separate group of authors approached the accounting and assessment of the economic effect of human capital development from the standpoint of measuring its productivity, which is reflected in the works of Tosi et al. (2000), Bronzini and Piselli (2009), Guillaumont et al. (2017), and Ghosh and Parab (2021). Modeling the assessment of the economic effect of human capital development in entrepreneurship, its impact on the success of business growth and the development of new ideas are analyzed in the works of Davidsson and Honig (2003), Skuras et al. (2005), Unger et al. (2011), Martin et al. (2013), Fayolle and Liñán (2014), Brush et al. (2017), Gryshko et al. (2018), Hnatenko et al. (2020; 2021), Semenov et al. (2021), Gryshchenko et al. (2021), Zos-Kior et al. (2021), Mayovets et al. (2021), and Rossokha et al. (2021). The importance of interstate accounting and determining the relevant set of indicators of human capital effectiveness is raised in the research of Bassanini and Scarpetta (2002), Baldacci et al. (2008), Chiswick and Miller (2009), Hanushek (2013), and Samir and Lutz (2017). An important study in the modern conditions of the development of the world economy has the work of Yarovaya et al. (2021), which raised the impact of COVID-19 on human capital and assessed the effectiveness of its development in a pandemic. Determination of the effectiveness of human capital in the labor market, taking into account migration trends, the specifics of the accumulation and distribution of human resources are analyzed in the works of Wang et al. (2020), and Bobba et al. (2021). A significant number of scholars have studied the role of investment in the effective development of human capital and emphasized that highly professionals encourage investment in the country's economy (Noorbakhsh et al., 2001; Kalemli-Ozcan et al., 2000; Guo et al., 2021). Management aspects of modeling the required level of human capital, its evaluation and accounting are disclosed in the works of Gratton

and Ghoshal (2003), Belout and Gauvreau (2004), Cho et al. (2006), Tarique and Schuler (2010), Lengnick-Hall et al. (2011), and Kianto et al. (2017). Assessment of the adaptability of human capital to crises in the labor market, unemployment and other turbulent phenomena of the market environment is violated in the works of Pelling and High (2005), McArdle et al. (2007), and Below et al. (2012). Assessment of the effectiveness of human capital in the context of active digitalization, the development artificial intelligence and scientific technological progress are analyzed in the works of Nowak and Grantham (2000), Batjargal (2007), and Andreev et al. (2021). The method of accounting for human capital in an innovative economy and stimulating innovation using a group of indicators is studied in the works of Hsu and Fang (2009), Danquah and Amankwah-Amoah (2017), and You et al. (2021).

Emphasizing the importance and necessity of scientific works of these scientists to improve the accounting of interstate development of human capital, some problems should be noted. In particular, the extensive methodological apparatus for assessing, determining the effectiveness and human capital accounting proposed by scientists is fragmentation, characterized by complexity, inconsistency and obsolescence. In addition, the group of indicators proposed by scientists does not allow their use in interstate accounting of human capital due to the difficulty of comparing them between countries and the lack of the necessary input information base. Therefore, it is important to develop a relevant and adequate method with individual statistical indicators that would allow obtaining reliable and up-to-date information on the current state of human capital development in different countries in the dynamics. The developed method should serve as a basis for choosing a further management strategy for human capital development, taking into account the internal resources of a particular country.

3. Materials and methods

We propose to carry out accounting of human capital in the country using a variety of socioeconomic and demographic indicators. On their basis, it is possible to determine a single integral indicator, which will make it possible to compare the level of human capital in different countries and assess its dynamics. Let us denote by P a set of initial indicators, on the basis of which the specified integral indicator of accounting for human capital is determined. This set can be represented as a union $P = P_1 \cup P_2$, where $P_1 = \{p_{1j}\}_{j=1}^{m_1}$ —a set of economic and social indicators that affect the level of human capital development, and $P_2 = \{p_{2j}\}_{j=1}^{m_2}$ —a set of demographic indicators. For the integral indicator, the following indicators were selected:

• p₁₁-GDP per capita (in US dollars)

- p₁₂-the percentage of unemployed in relation to the working-age population
- p₁₃-balance of payments (in million US dollars)
- p₁₄-health care spending (as a percentage of GDP)
- p₁₅-education expenditures (as a percentage of GDP)
- p21-average annual population growth rate
- p₂₂-total fertility rate
- p₂₃-life expectancy at birth
- p₂₄-international stock of migrants (percentage of the total population)
- p25-number of refugees
- p₂₆-infant mortality rate

Indicators p_{11} , p_{13} , p_{14} , p_{15} , p_{21} , p_{22} , p_{23} are stimulants, their increase leads to an increase in the integrated indicator of human capital accounting. Indicators p_{12} , p_{24} , p_{25} , p_{26} are disincentives, their increase leads to a decrease in this integrated indicator.

On the basis of these indicators, integral assessments of the socio-economic and demographic components of the country's human potential are determined, and then these assessments are combined into a single integral indicator for accounting for human capital.

The information base of the integral indicator of human capital accounting is the values of indicators from the set P for 2010, 2015 and 2020 in 29 countries (Ukraine, Poland, Armenia, Azerbaijan, Belarus, Bulgaria, Croatia, Czech Republic, Estonia, Georgia, Hungary, Kazakhstan, Kyrgyzstan, Latvia, Lithuania, Moldova, Austria, Belgium, Germany, Greece, Denmark, Ireland, Spain, Italy, Cyprus, Malta, France, Sweden). Input Luxembourg, indicators for human capital accounting in these countries are obtained from the information resource of UN databases (https://data.un.org/). To denote the year, we introduce the variable t: 2010 corresponds to the value t=1, 2015-to the value t=2, 2020-to the value t=3. To denote the country, we use the variable k. The value of p_{ij} in the t-th year in the k-th country is denoted as $p_{i,i}^k(t)$.

To determine the integrated indicator of socioeconomic and demographic components of human potential, it is necessary to normalize the indicators p_{ij} , i.e. to match these indicators dimensionless indicators q_{ij} , which would vary from 0 to 1. For stimulus indicators, the normalization is performed by Eq. 1:

$$q_{ij} = \frac{p_{ij} - \min_{k,t} p_{ij}^k(t)}{\max_{k,t} p_{ij}^k(t) - \min_{k,t} p_{ij}^k(t)'},\tag{1}$$

For indicators-disincentives - by the Eq. 2:

$$q_{ij} = \frac{\max_{k,t} p_{ij}^k(t) - p_{ij}}{\max_{k,t} p_{ij}^k(t) - \min_{k,t} p_{ij}^k(t)'},$$
(2)

where $\max_{k,t} p_{ij}^k(t)$ and $\min_{k,t} p_{ij}^k(t)$ -respectively, the maximum and minimum value of p_{ij} for all years considered in all countries studied.

All normalized indicators q_{ij} are stimulators, and the best value of the indicator p_{ij} corresponds to the value $q_{ij} = 1$, and the worst one corresponds the value $q_{ij} = 0$.

The integral indicator of accounting for the socioeconomic component is determined from the equality:

$$G_1 = \sum_{i=1}^{m_1} \alpha_i q_{1i}, \tag{3}$$

The integral indicator of accounting for the demographic component – from equality:

$$G_2 = \sum_{i=1}^{m_2} \beta_i q_{2i},\tag{4}$$

where α_j and β_j —weights of indicators q_{1j} and q_{2j} in the corresponding integral assessments.

To determine the weighting factors, we use the method of the modified first principal component. To do this, we define the covariance matrices $A_i = (a^i_{jr}), i = \overline{1,2}$, the elements a^i_{jr} of which are the covariance coefficients between the exponents q_{ij} and q_{ir} . The weighting factors α_j are proportional to the squares of the components of the eigenvector of the matrix $A_1 = (a^1_{jr})$, which corresponds to its maximum eigenvalue, and satisfy the equality $\sum_{j=1}^{m_1} \alpha_j = 1$. Similarly, the weights β_j are determined using the matrix $A_2 = (a^2_{jr})$.

For many socio-economic indicators, the maximum eigenvalue of the covariance matrix is 0.0745, and the eigenvector corresponding to this value is the vector V_1 =(0.478; 0.197; 0.182; 0.663; 0.510). Therefore, the weights in the integrated indicator of the socio-economic component of human capital are as follows: α_1 =0.228, α_2 =0.039, α_3 =0.033, α_4 =0.440, α_5 =0.260. Thus, the integral indicator of accounting for the socio-economic component of human capital in the t-th year in the k-th country is determined by the Eq. 5:

$$G_1^k(t) = 0.228q_{11}^k(t) + 0.039q_{12}^k(t) + 0.033q_{13}^k(t) + 0.440q_{14}^k(t) + 0.260q_{15}^k(t)$$
 (5)

where $q_{1j}^k(t)$ is the value of the normalized indicator q_{1j} in the k-th country for the t-th year.

For a set of demographics, the maximum eigenvalue of the covariance matrix is 0.1111, and the eigenvector corresponding to this value is the vector V_2 =(0.074; 0.311; 0.742; 0.283; 0.117; 0.503). So, the weighting factors of the integral indicator of accounting for the socio-economic component of human capital are β_1 =0.005, β_2 =0.097, β_3 =0.551, β_4 =0.080, β_5 =0.014, β_6 =0.253. Thus, the integral indicator of accounting for the socio-economic component of human capital in the t-th year in the k-th country is determined by the Eq. 6:

$$G_2^k(t) = 0.005q_{21}^k(t) + 0.097q_{22}^k(t) + 0.551q_{23}^k(t) + 0.080q_{24}^k(t) + 0.014q_{25}^k(t) + 0.253q_{26}^k(t)$$
 (6)

where $q_{2j}^k(t)$ is the value of the normalized indicator q_{2j} in the k-th country for the t-th year.

The general indicator of accounting for the country's human capital is defined as a linear combination of integral assessments of the socioeconomic and demographic components, that is, there is equality:

$$G = \gamma_1 G_1 + \gamma_2 G_2 \tag{7}$$

The weighting factors γ_1 and γ_2 are determined by a modified method of the first principal component. The covariance matrix A of the integral assessments G_1 and G_2 has the form:

$$A = \begin{pmatrix} 0.023 & 0.016 \\ 0.016 & 0.029 \end{pmatrix} \tag{8}$$

Eigenvalues of this matrix λ_1 =0.0096, λ_2 =0.0425. The maximum eigenvalue of 0.0425 corresponds to the eigenvector V=(0.637; 0.771). So, the weighting

factors in the integral accounting indicator G are γ_1 =0.405, γ_2 =0.595. Thus, the integral indicator of accounting for human capital in the t-*th* year in the k-*th* country is determined by Eq. 9:

$$G^{k}(t) = 0.405G_{1}^{k}(t) + 0.595G_{2}^{k}(t)$$
(9)

The modeling proposed by the authors provided an opportunity to take into account the interstate development of human capital and consider its importance in the dynamics.

4. Results and discussion

As a result of approbation of the method proposed by the authors, we obtained an integral indicator of accounting for human capital and its socio-economic and demographic components in 29 countries of the world (Table 1).

Table 1: Integral indicator of accounting for human capital and its components

Country -	Socio-economic component accounting			Demographic component accounting			Integral indicator		
	2010	2015	2020	2010	2015	2020	2010	2015	2020
Ukraine	0.448	0.387	0.376	0.335	0.417	0.453	0.381	0.405	0.422
Poland	0.350	0.345	0.356	0.632	0.679	0.735	0.518	0.543	0.581
Armenia	0.390	0.421	0.461	0.465	0.507	0.562	0.434	0.472	0.521
Azerbaijan	0.183	0.284	0.263	0.239	0.301	0.431	0.216	0.294	0.363
Belarus	0.310	0.319	0.312	0.425	0.532	0.602	0.378	0.446	0.485
Bulgaria	0.331	0.396	0.404	0.530	0.562	0.603	0.449	0.495	0.522
Croatia	0.403	0.342	0.362	0.634	0.677	0.702	0.541	0.541	0.564
Czech Republic	0.358	0.435	0.443	0.691	0.734	0.772	0.556	0.613	0.639
Estonia	0.355	0.368	0.384	0.569	0.659	0.728	0.482	0.541	0.588
Georgia	0.402	0.285	0.340	0.420	0.480	0.554	0.412	0.401	0.467
Hungary	0.395	0.369	0.380	0.558	0.604	0.666	0.492	0.508	0.550
Kazakhstan	0.094	0.101	0.105	0.271	0.374	0.563	0.199	0.263	0.377
Kyrgyzstan	0.387	0.401	0.362	0.308	0.426	0.477	0.340	0.416	0.430
Latvia	0.319	0.326	0,333	0.473	0.553	0.612	0.410	0.461	0.499
Lithuania	0.365	0.328	0.335	0.507	0.582	0.644	0.449	0.479	0.519
Moldova	0.667	0.539	0.428	0.304	0.393	0.431	0.451	0.452	0.430
Austria	0.640	0.635	0.651	0.764	0.790	0.803	0.714	0.727	0.742
Belgium	0.644	0.657	0.672	0.769	0.796	0.821	0.718	0.739	0.761
Germany	0.655	0.667	0.686	0.751	0.774	0.797	0.712	0.731	0.752
Greece	0.493	0.384	0.398	0.768	0.798	0.831	0.657	0.630	0.655
Denmark	0.770	0.721	0.772	0.751	0.789	0.811	0.759	0.761	0.795
Ireland	0.654	0.450	0.476	0.782	0.809	0.852	0.730	0.663	0.699
Spain	0.485	0.466	0.476	0.816	0.844	0.875	0.682	0.691	0.713
Italy	0.498	0.479	0.473	0.821	0.848	0.873	0.690	0.699	0.711
Cyprus	0.444	0.433	0.458	0.724	0.752	0.778	0.611	0.623	0.648
Luxembourg	0.532	0.447	0.480	0.727	0.756	0.778	0.648	0.631	0.657
Malta	0.515	0.530	0.599	0.765	0.795	0.814	0.663	0.688	0.727
France	0.668	0.667	0.665	0.824	0.853	0.867	0.761	0.777	0.785
Sweden	0.595	0.752	0.769	0.829	0.852	0.867	0.735	0.811	0.827

The best indicators of human capital development in 2020 are observed in Sweden (0.827), Denmark (0.795), France (0.785), Belgium (0.761), and Cyprus (0.648). Countries with a low efficiency score include Kyrgyzstan (0.430), Moldova (0.430), Ukraine (0.422), Kazakhstan (0.377), and Azerbaijan (0.363). The ratio of the integral indicator of human capital accounting in 2020 between countries of the world is shown in Fig. 1.

The dynamics of the integral indicator of human capital accounting and its components in Ukraine are shown in Fig. 2.

According to the results of accounting for the component of human capital in Ukraine in 2020, there is a dominance of the demographic component,

which indicates the availability of human resources in the country needed to make positive changes in the economy. At the same time, the decline in the socio-economic component over the study periods indicates the need to review government policies to improve human resource support by increasing investment in education and health care.

To assess the impact of socio-economic indicators p_{1j} on the integrated indicator G_1 of the socio-economic component of human capital, the correlation coefficients ρ_{1j} between these indicators and this integral indicator is determined by the Eq. 10.

$$\rho_{1j} = \frac{\sum_{k=1}^{29} \sum_{t=1}^{3} (p_{1j}^{k}(t) - \overline{p_{1j}}) (G_{1}^{k}(t) - \overline{G_{1}})}{\sqrt{\sum_{k=1}^{29} \sum_{t=1}^{3} (p_{1j}^{k}(t) - \overline{p_{1j}})^{2} \sum_{k=1}^{29} \sum_{t=1}^{3} (p_{1j}^{k}(t) - \overline{p_{1j}})^{2}}}$$
(10)

where $\overline{p_{1j}}$ and $\overline{G_1}$ are average values of p_{1j} and G_1 for all considered countries for the three considered years.

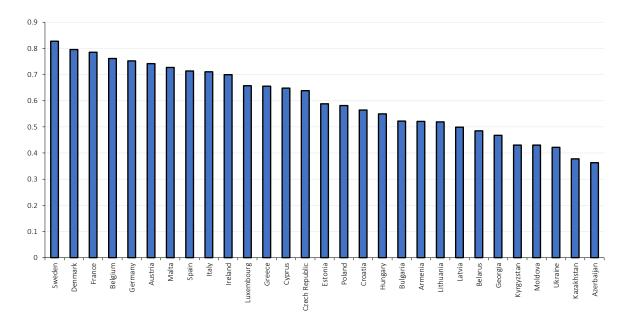


Fig. 1: Integral indicator of human capital accounting in 2020

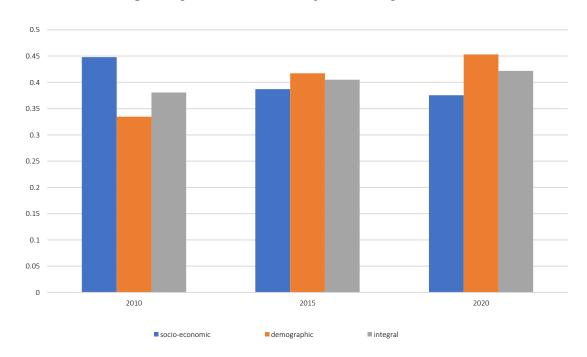


Fig. 2: Dynamics of the integral indicator of human capital accounting and its components in Ukraine

The significance of the determined correlation coefficients was checked by Student's criterion. If the actual value of the Student's criterion is:

$$t(\rho_{1j}) = \frac{\rho_{1j}}{\sqrt{1 - \rho_{1j}^2}} \sqrt{N - 2} \tag{11}$$

where N is the number of known values of the indicator p_{1j} , modulo exceeds the corresponding

critical value of this criterion, the correlation coefficient ρ_{1j} is considered significant.

As a result of calculations, it was found that the correlation coefficients between the integral indicator of accounting for the socio-economic component of human capital and indicators of GDP per capita (correlation coefficient ρ_{11} = 0.585), government spending on health care (correlation coefficient ρ_{14} = 0.878), government spending on education (ρ_{15} =0.660) are significant.

Let us define a pairwise linear regression equation that reflects the dependence of the integral indicator of accounting for the socio-economic component of human capital on government spending on health care. This equation has the form G_1 = a_1p_{14} + b_1 . Coefficients a_1 and b_1 are determined from the system of equations:

$$\begin{cases} a_1 \sum_{k=1}^{29} \sum_{t=1}^{3} (p_{14}^k(t))^2 + b_1 \sum_{k=1}^{29} \sum_{t=1}^{3} p_{14}^k(t) = \sum_{k=1}^{29} \sum_{t=1}^{3} p_{14}^k(t) G_1^k(t) \\ a_1 \sum_{k=1}^{29} \sum_{t=1}^{3} p_{14}^k(t) + 87b_1 = \sum_{k=1}^{29} \sum_{t=1}^{3} G_1^k(t) \end{cases}$$
(12)

Having solved this system, we get a_1 =0.0673, b_1 =0.0792. Therefore, the regression equation has the form G_1 =0.0673 p_1 4-0.0792. The adequacy of this equation is confirmed by Fisher's criterion. The

dependence of the integral indicator of accounting for the socio-economic component of human capital on government spending on health care is shown in Fig. 3.

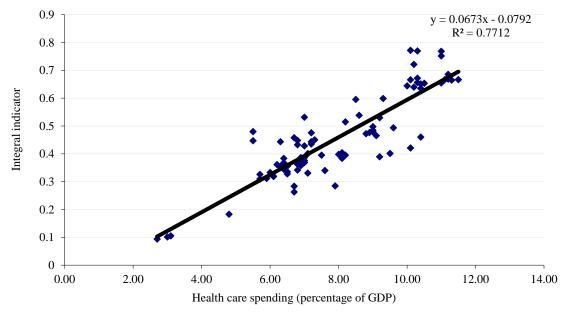


Fig. 3: Dependence of the integral indicator of accounting for the socio-economic component of human capital on government spending on health care

To assess the impact of demographic indicators p_{2j} on the integral indicator G_2 of accounting for the demographic component of human capital, we determine the correlation coefficients ρ_{2j} between these indicators and this integral indicator. The values of birth rate (correlation coefficient ρ_{22} =-0.411), life expectancy at birth (correlation coefficient ρ_{23} =0.98), international stock of migrants (correlation coefficient ρ_{24} =0.463) and infant mortality rate (correlation coefficient ρ_{26} =-0.796) are most closely related to the integrated indicator G_2

Let us define the equation of paired linear regression, reflecting the dependence of the integral indicator of accounting for the demographic component of human capital, life expectancy at birth. This equation has the form G_2 =0.0371 p_{23} -2.1969, its adequacy is confirmed by Fisher's criterion.

The dependence of the integral indicator of accounting for the demographic component of human capital on life expectancy at birth is shown in Fig. 4.

To assess the impact of socio-economic and demographic factors on the overall integral indicator G for accounting for human capital, the correlation coefficients ρ_1 and ρ_2 were determined between the integral indicator G and the integral indicators G_1 of

the socio-economic component and G_2 of the demographic component, respectively. These coefficients are significant and equal to ρ_1 =0.877 and ρ_2 =0.935.

The study of the dynamics of the integral indicator of human capital accounting showed that in all the countries under consideration, with the exception of Moldova, Ireland and Greece, there is an increase in this indicator in 2020 compared to 2010. But the indicator of the socio-economic component in 2020 decreased compared to 2010 in 13 of the 29 countries studied. In Ukraine, it decreased by 16.2%. At the same time, the indicator of the demographic component increased for all the countries under consideration.

5. Conclusion

Accounting for human capital is a necessary state measure towards the formation of a competitive, innovative and progressive economy. The results of accounting for socio-economic and demographic indicators of human capital development and the calculation of the integral indicator made it possible to carry out interstate comparisons of the state of human capital. Based on the use of the UN statistical database, taking into account the proposed modeling

of the integral indicator of accounting for human capital, the countries are leaders and outsiders. The countries of the leaders include Sweden, Denmark, France, Belgium, and Cyprus. The outsiders are Kyrgyzstan, Moldova, Ukraine, Kazakhstan, and Azerbaijan. Obviously, outsider countries should pay more attention to the state of the human resource, which is an indispensable element in the formation of an economy based on knowledge and

technological progress. The method proposed by the authors for modeling the integral indicator of human capital accounting was developed for the first time in the scientific world. Calculation and testing in practice of the proposed method will allow each country to compare the state of human capital development relative to other countries and form investment, innovative or social measures that will improve the situation of human resources.

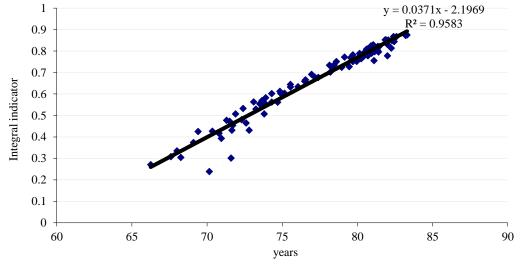


Fig. 4: Dependence of the integral indicator of accounting for the demographic component of human capital on life expectancy at birth

Compliance with ethical standards

Conflict of interest

The author(s) declared no potential conflicts of interest with respect to the research, authorship, and/or publication of this article.

References

Abeysekera I and Guthrie J (2005). An empirical investigation of annual reporting trends of intellectual capital in Sri Lanka. Critical Perspectives on Accounting, 16(3): 151-163. https://doi.org/10.1016/S1045-2354(03)00059-5

Alvarado R, Tillaguango B, López-Sánchez M, Ponce P, and Işık C (2021). Heterogeneous impact of natural resources on income inequality: The role of the shadow economy and human capital index. Economic Analysis and Policy, 69: 690-704. https://doi.org/10.1016/j.eap.2021.01.015

Andreev AI, Kazanin AG, and Zayed NM (2021). The relationship of science and personnel policy development in the problem field of the digital economy. Academy of Strategic Management Journal, 20: 1-13.

Artuc E, Docquier F, Özden Ç, and Parsons C (2015). A global assessment of human capital mobility: The role of non-OECD destinations. World Development, 65: 6-26. https://doi.org/10.1016/j.worlddev.2014.04.004

Asteriou D and Agiomirgianakis GM (2001). Human capital and economic growth: Time series evidence from Greece. Journal of Policy Modeling, 23(5): 481-489. https://doi.org/10.1016/S0161-8938(01)00054-0

Baldacci E, Clements B, Gupta S, and Cui Q (2008). Social spending, human capital, and growth in developing countries. World Development, 36(8): 1317-1341. https://doi.org/10.1016/j.worlddev.2007.08.003 Bassanini A and Scarpetta S (2002). Does human capital matter for growth in OECD countries? A pooled mean-group approach. Economics Letters, 74(3): 399-405. https://doi.org/10.1016/S0165-1765(01)00569-9

Batjargal B (2007). Internet entrepreneurship: Social capital, human capital, and performance of Internet ventures in China. Research Policy, 36(5): 605-618. https://doi.org/10.1016/j.respol.2006.09.029

Belout A and Gauvreau C (2004). Factors influencing project success: The impact of human resource management. International Journal of Project Management, 22(1): 1-11. https://doi.org/10.1016/S0263-7863(03)00003-6

Below TB, Mutabazi KD, Kirschke D, Franke C, Sieber S, Siebert R, and Tscherning K (2012). Can farmers' adaptation to climate change be explained by socio-economic household-level variables? Global Environmental Change, 22(1): 223-235. https://doi.org/10.1016/j.gloenvcha.2011.11.012

Bobba M, Flabbi L, Levy S, and Tejada M (2021). Labor market search, informality, and on-the-job human capital accumulation. Journal of Econometrics, 223(2): 433-453. https://doi.org/10.1016/j.jeconom.2019.05.026

Bozbura FT, Beskese A, and Kahraman C (2007). Prioritization of human capital measurement indicators using fuzzy AHP. Expert Systems with Applications, 32(4): 1100-1112. https://doi.org/10.1016/j.eswa.2006.02.006

Bronzini R and Piselli P (2009). Determinants of long-run regional productivity with geographical spillovers: The role of R&D, human capital and public infrastructure. Regional Science and Urban Economics, 39(2): 187-199. https://doi.org/10.1016/j.regsciurbeco.2008.07.002

Brush C, Ali A, Kelley D, and Greene P (2017). The influence of human capital factors and context on women's entrepreneurship: Which matters more? Journal of Business Venturing Insights, 8: 105-113.

https://doi.org/10.1016/j.jbvi.2017.08.001

- Chiswick BR and Miller PW (2009). The international transferability of immigrants' human capital. Economics of Education Review, 28(2): 162-169. https://doi.org/10.1016/j.econedurev.2008.07.002
- Cho S, Woods RH, Jang SS, and Erdem M (2006). Measuring the impact of human resource management practices on hospitality firms' performances. International Journal of Hospitality Management, 25(2): 262-277. https://doi.org/10.1016/j.ijhm.2005.04.001
- Coulthard S, Johnson D, and McGregor JA (2011). Poverty, sustainability and human wellbeing: A social wellbeing approach to the global fisheries crisis. Global Environmental Change, 21(2): 453-463. https://doi.org/10.1016/j.gloenvcha.2011.01.003
- Danquah M and Amankwah-Amoah J (2017). Assessing the relationships between human capital, innovation and technology adoption: Evidence from sub-Saharan Africa. Technological Forecasting and Social Change, 122: 24-33. https://doi.org/10.1016/j.techfore.2017.04.021
- Davidsson P and Honig B (2003). The role of social and human capital among nascent entrepreneurs. Journal of Business Venturing, 18(3): 301-331. https://doi.org/10.1016/S0883-9026(02)00097-6
- Erdogan B (2002). Antecedents and consequences of justice perceptions in performance appraisals. Human Resource Management Review, 12(4): 555-578. https://doi.org/10.1016/S1053-4822(02)00070-0
- Fayolle A and Liñán F (2014). The future of research on entrepreneurial intentions. Journal of Business Research, 67(5): 663-666. https://doi.org/10.1016/j.jbusres.2013.11.024
- Fleisher B, Li H, and Zhao MQ (2010). Human capital, economic growth, and regional inequality in China. Journal of Development Economics, 92(2): 215-231. https://doi.org/10.1016/j.jdeveco.2009.01.010
- Ghosh T and Parab PM (2021). Assessing India's productivity trends and endogenous growth: New evidence from technology, human capital and foreign direct investment. Economic Modelling, 97: 182-195. https://doi.org/10.1016/j.econmod.2021.02.003
- Gratton L and Ghoshal S (2003). Managing personal human capital: New ethos for the 'volunteer' employee. European Management Journal, 21(1): 1-10. https://doi.org/10.1016/S0263-2373(02)00149-4
- Gryshchenko I, Ganushchak-Efimenko L, Shcherbak V, Nifatova O, Zos-Kior M, Hnatenko I, and Martynov A (2021). Making use of competitive advantages of a university education innovation cluster in the educational services market. European Journal of Sustainable Development, 10(2): 336-336.
- Gryshko V, Zos-Kior M, and Zerniuk O (2018). Integrating the BSC and KPI systems for improving the efficiency of logistic strategy implementation in construction companies. International Journal of Engineering and Technology, 7(3.2): 131-134. https://doi.org/10.14419/ijet.v7i3.2.14389
- Guillaumont P, McGillivray M, and Wagner L (2017). Performance assessment, vulnerability, human capital, and the allocation of aid among developing countries. World Development, 90: 17-26. https://doi.org/10.1016/j.worlddev.2015.05.005
- Guo J, Tang Q, and Jin G (2021). Labor protection and the efficiency of human capital investment. Economic Analysis and Policy, 69: 195-207. https://doi.org/10.1016/j.eap.2020.12.006
- Guthrie J, Ricceri F, and Dumay J (2012). Reflections and projections: A decade of intellectual capital accounting research. The British Accounting Review, 44(2): 68-82. https://doi.org/10.1016/j.bar.2012.03.004
- Hanushek EA (2013). Economic growth in developing countries: The role of human capital. Economics of Education Review,

- 37: 204-212. https://doi.org/10.1016/j.econedurev.2013.04.005
- Hanushek EA and Woessmann L (2020). Education, knowledge capital, and economic growth. In: Bradley S and Green C (Eds.), The economics of education: 171-182. 2nd Edition, Elsevier, Amsterdam, Netherlands. https://doi.org/10.1016/B978-0-12-815391-8.00014-8
- Hnatenko I, Orlova-Kurilova O, Shtuler I, Serzhanov V, and Rubezhanska V (2020). An approach to innovation potential evaluation as a means of enterprise management improving. International Journal of Supply and Operations Management, 7(1): 112-118.
- Hnatenko I, Shtuler I, Romashko O, Rubezhanska V, Bulkot G, and Bugay N (2021). The innovative potential of agro-processing enterprises in the context of resource conservation and crisis management. Journal of Hygienic Engineering and Design, 35: 61-66.
- Hsu YH and Fang W (2009). Intellectual capital and new product development performance: The mediating role of organizational learning capability. Technological Forecasting and Social Change, 76(5): 664-677. https://doi.org/10.1016/j.techfore.2008.03.012
- Kalemli-Ozcan S, Ryder HE, and Weil DN (2000). Mortality decline, human capital investment, and economic growth. Journal of Development Economics, 62(1): 1-23. https://doi.org/10.1016/S0304-3878(00)00073-0
- Kianto A, Sáenz J, and Aramburu N (2017). Knowledge-based human resource management practices, intellectual capital and innovation. Journal of Business Research, 81: 11-20. https://doi.org/10.1016/j.jbusres.2017.07.018
- Lengnick-Hall CA, Beck TE, and Lengnick-Hall ML (2011).

 Developing a capacity for organizational resilience through strategic human resource management. Human Resource Management Review, 21(3): 243-255.

 https://doi.org/10.1016/j.hrmr.2010.07.001
- Martin BC, McNally JJ, and Kay MJ (2013). Examining the formation of human capital in entrepreneurship: A meta-analysis of entrepreneurship education outcomes. Journal of Business Venturing, 28(2): 211-224. https://doi.org/10.1016/j.jbusvent.2012.03.002
- Mayovets Y, Vdovenko N, Shevchuk H, Zos-Kior M, and Hnatenko I (2021). Simulation modeling of the financial risk of bankruptcy of agricultural enterprises in the context of COVID-19. Journal of Hygienic Engineering and Design, 36: 192-198.
- McArdle S, Waters L, Briscoe JP, and Hall DTT (2007). Employability during unemployment: Adaptability, career identity and human and social capital. Journal of Vocational Behavior, 71(2): 247-264. https://doi.org/10.1016/j.jvb.2007.06.003
- Noorbakhsh F, Paloni A, and Youssef A (2001). Human capital and FDI inflows to developing countries: New empirical evidence. World Development, 29(9): 1593-1610. https://doi.org/10.1016/S0305-750X(01)00054-7
- Nowak MJ and Grantham CE (2000). The virtual incubator: Managing human capital in the software industry. Research Policy, 29(2): 125-134. https://doi.org/10.1016/S0048-7333(99)00054-2
- Pelling M and High C (2005). Understanding adaptation: What can social capital offer assessments of adaptive capacity? Global Environmental Change, 15(4): 308-319. https://doi.org/10.1016/j.gloenvcha.2005.02.001
- Rossokha V, Mykhaylov S, Bolshaia O, Diukariev D, Galtsova O, Trokhymets O, Ilin V, Zos-Kior M, Hnatenko I, and Rubezhanska V (2021). Management of simultaneous strategizing of innovative projects of agricultural enterprises responsive to risks, outsourcing and competition. Journal of Hygienic Engineering and Design, 36: 199-205.

Samir KC and Lutz W (2017). The human core of the shared socioeconomic pathways: Population scenarios by age, sex and level of education for all countries to 2100. Global Environmental Change, 42: 181-192.

https://doi.org/10.1016/j.gloenvcha.2014.06.004

PMid:28239237 PMCid:PMC5310112

- Semenov A, Kuksa I, Hnatenko I, Sazonova T, Babiy L, and Rubezhanska V (2021). Management of energy and resourcesaving innovation projects at agri-food enterprises. TEM Journal, 10(2): 751-756. https://doi.org/10.18421/TEM102-32
- Skuras D, Meccheri N, Moreira MB, Rosell J, and Stathopoulou S (2005). Entrepreneurial human capital accumulation and the growth of rural businesses: A four-country survey in mountainous and lagging areas of the European Union. Journal of Rural Studies, 21(1): 67-79. https://doi.org/10.1016/j.jrurstud.2004.05.001
- Tarique I and Schuler RS (2010). Global talent management: Literature review, integrative framework, and suggestions for further research. Journal of World Business, 45(2): 122-133. https://doi.org/10.1016/j.jwb.2009.09.019
- Taylor JE and Martin PL (2001). Human capital: Migration and rural population change. In: Evenson RE and Pingali P (Eds.), Handbook of agricultural economics: 457-511. Volume 1, Elsevier, Amsterdam, Netherlands. https://doi.org/10.1016/S1574-0072(01)10012-5
- Teixeira AA and Queirós AS (2016). Economic growth, human capital and structural change: A dynamic panel data analysis. Research Policy, 45(8): 1636-1648. https://doi.org/10.1016/j.respol.2016.04.006

- Tosi HL, Werner S, Katz JP, and Gomez-Mejia LR (2000). How much does performance matter? A meta-analysis of CEO pay studies. Journal of Management, 26(2): 301-339. https://doi.org/10.1177/014920630002600207
- Unger JM, Rauch A, Frese M, and Rosenbusch N (2011). Human capital and entrepreneurial success: A meta-analytical review. Journal of Business Venturing, 26(3): 341-358. https://doi.org/10.1016/j.jbusvent.2009.09.004
- Wang H, Fidrmuc J, and Tian Y (2020). Growing against the background of colonization? Chinese labor market and FDI in a historical perspective. International Review of Economics and Finance, 69: 1018-1031. https://doi.org/10.1016/j.iref.2018.12.010
- Yarovaya L, Mirza N, Abaidi J, and Hasnaoui A (2021). Human capital efficiency and equity funds' performance during the COVID-19 pandemic. International Review of Economics and Finance, 71: 584-591.

https://doi.org/10.1016/j.iref.2020.09.017

PMCid:PMC7518169

- You S, Zhou KZ, and Jia L (2021). How does human capital foster product innovation? The contingent roles of industry cluster features. Journal of Business Research, 130: 335-347. https://doi.org/10.1016/j.jbusres.2021.03.046
- Zos-Kior M, Shkurupii O, Hnatenko I, Fedirets O, Shulzhenko I, and Rubezhanska V (2021). Modeling of the investment program formation process of ecological management of the agrarian cluster. European Journal of Sustainable Development, 10(1): 571-583. https://doi.org/10.14207/ejsd.2021.v10n1p571